


Non-Return Valve

NRV-Type



Key Features:

Flange and valve integrated in the same body
Connection for circuit pressure reading
Easy to use
Can be used with Berarma Size 2 and 3 pumps, but thanks to
their modular design they can be installed in any system

Series Name	Dimensions	Nominal Flow Rate (L/min)	Maximum Operating Pressure (bar)	Opening pressure (bar)
01-NRV-2	1" SAE J518 3000 series	250	300	1
01-NRV-3	1"1/4 SAE J518 3000 series	350	300	1

G-1





CONTENTS

GENERAL DESCRIPTION	G-3
ORDERING CODE	G-4
TECHNICAL DATA	G-4
OVERALL DIMENSIONS	G-5

WARNING

All Berarma pumps have been carefully checked during manufacture and subjected to stringent testing cycles before shipment. To achieve optimum performance, avoid problems and maintain the warranty, the installation instructions enclosed with each pump sold must be strictly observed.

NOTES

Before selection and/or use of any Berarma product, it is important that the purchaser carefully analyses all aspects of its application and reviews the information in the current Berarma Technical-Sales catalogues. Due to the many different operating conditions and applications for Berarma products, the purchaser, through their own analysis and testing, is solely responsible for making the final selection of the products and assuring that all performance and safety requirements are met.

Berarma S.r.l. accepts no responsibility for any editing mistakes in this catalogue.

Berarma S.r.l. reserves the right to modify the products and data contained in this catalogue at any time and without prior notice.



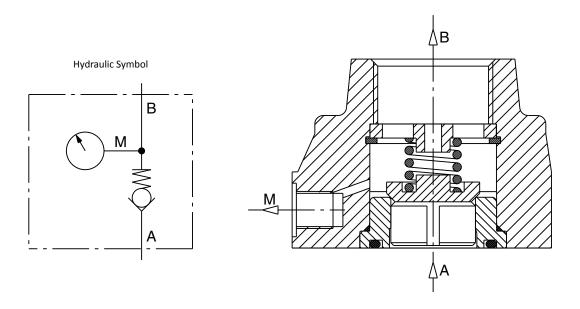


GENERAL DESCRIPTION

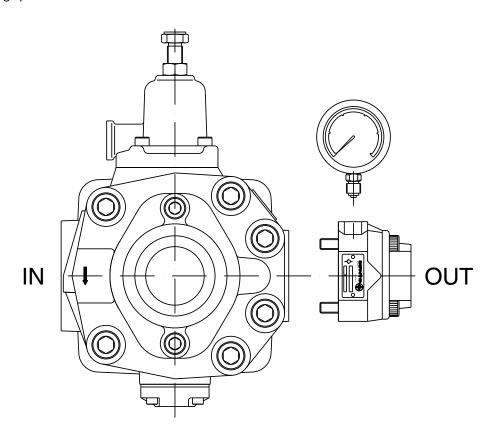
Berarma NRV non-return valves (check valves) are produced with an SAE J518 (3000 series) configuration with BSP thread ports.

The integration of valve and flange in the same body (where a port connection for circuit pressure reading is housed) makes them easy and cheap to use.

These valves are designed to be used on Berarma Size 2 and Size 3 pumps, but thanks to their modular design can be installed in any other system with an SAE J518 (3000 series) configuration with 1" (NRV 2) or 1"1/4 (NRV 3) BSP thread.



- A Inlet
- B Outlet
- M Pressure gauge port connection





ORDERING CODE

Name 01 NRV	3120	•	M	DI
Series/	Size	Pressure setting	Supplies	Pressure Port

Code	Size	
2	2	DN 25
3	3	DN 32

Code	Opening pressure	
L	1 bar	

Code	Supplies	
M	Supplied with O-Ring and screws	

Code	Pressure Port	
PL	Circuit pressure	

Ordering code example:

- 01 NRV 2 L M PL
- 01 NRV 3 L M PL

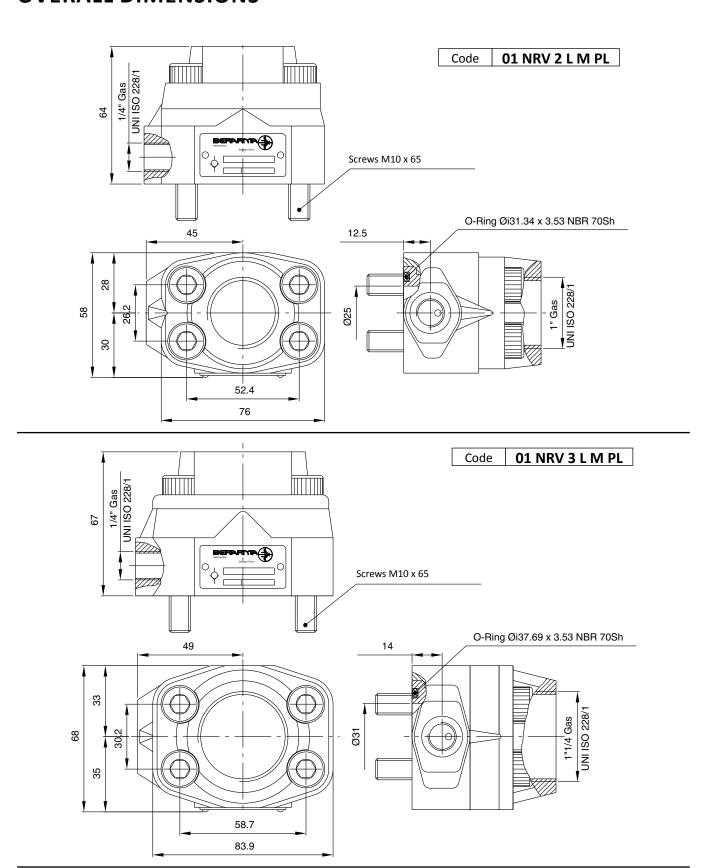
TECHNICAL DATA

ORDERING CODE	01 NRV 2 L-M-PL	01 NRV 3 L-M-PL		
Nominal size (DN)	25	32		
Nominal flow (L/min)	250	350		
Maximum working pressure (bar)	aximum working pressure (bar) 300			
Opening pressure (bar)		1		
Hydraulic fluid	according to DIN 51524/2; HF ISO 6743/4 (Quintolubric 888);	HM hydraulic oil according to ISO 6743/4; HLP hydraulic oil according to DIN 51524/2; HFD-U organic esters according to ISO 6743/4 (Quintolubric 888); for other fluids contact Berarma Technical-Sales Service		
Viscosity range (cSt, mm²/s)	10	10 - 380		
Fluid temperature range (∞C)	-10	-10 / +80		
Weight (kg)	1.4	1.8		
For different operating conditions, please contact Berarma Technical Service				





OVERALL DIMENSIONS



Berarma S.r.l. accepts no responsibility for any editing mistakes in this catalogue. Berarma S.r.l. reserves the right to modify these data without prior notice.



